Domusnext[®] 2.0 G1.6 & G4 EXTD

A comprehensive range of **smart** and **integrated** gas meters **small** and **easy to install** displaying readings in **standard cubic meters**, no external devices needed for conversion and for communication, for an **accurate billing transparent** to the end customer.



MAIN BENEFITS

An innovative static measurement principle

Measurement is intrinsically compensated in temperature and independent from pressure. Measurement is displayed directly in standard cubic-meters*.

۲

The measurement technology is based on a MEMS "Micro Thermal Flow Sensing" principle. Two temperature sensors are symmetrically placed around a micro-heating element: under stopped-flow conditions, both sensors measure the same temperature. As the flow rate increases, heat is carried away from the upstream sensor towards the downstream sensor and the measured temperature difference between the two sensors is proportional to the mass flow rate.

Transparent billing to the end customer

Memory storage of daily or hourly consumption, with frequent communication of data, means customer invoicing can be transparent and timely, referring to the exact billing period, with low operating costs.

Gas recognition

The accuracy of measurement is not affected by changes in the chemical composition of the distributed gases within the 2nd family groups H and L (as defined by EN 437:2003). By measuring specific gas properties, a pre-set auto-calibration process guarantees the required accuracy levels without any additional adjustment. The meter is also able to operate in air (test

phase), by calibrating itself accordingly without any additional adjustment.

Tariff management

Management of 3 tariffs, which can be programmed for weekdays, weekends/public holidays and daylight saving time.

Accuracy of measurement at every temperature and at every pressure

Domusnext® meters provide an exact measurement of supplied gas in standard m³, avoiding the use of annual average temperatures and pressures, which inevitably lead to approximate values and errors of estimation. These errors then affect the amount billed.

Innovation and reliability

Despite being highly innovative, Domusnext[®] meters have passed the most stringent reliability tests, conducted by notified body and designated laboratories recognised at European level. This certifies the robustness of MeteRSit meters and the accuracy of their measurements, even at high concentrations of dust and contaminants in the gas distribution networks. The high accuracy of the measuring principle ensures the gas meter compliance with the MID (Measuring Instruments Directive). Such micro-thermal measuring principle is also commonly used in laboratory instruments. Resistance to contaminants and dust is ensured by design.

Connectivity

The meter is equipped with an Integrated high performance antenna. The application software can be remotely updated.

Noise level

Thanks to the static technology adopted, the meter has a very low level of noise and practically no wear. This characteristic is well appreciated in particular for domestic application.

* According to UNI EN ISO 13443 standard



Domusnext[®] G1.6 ÷ G6 meters are

available with the following

Mbus 169 MHz

Mbus 868 MHz

Integrated shut-off valve.

۲

GPRS

NB-IoT

communication technologies:

Main Office

Via Felice Casati 44 20124 Milano, Italia Tel. +39 02 67841211 email: info@metersit.com **Registered Office** Viale dell'Industria 31-33 35129 Padova, Italia Tel. +39 049 8293111 Production Plants Via Achille Grandi 6 45100 Rovigo, Italia Sos. Cristianului 34 500053 Brasov, Romania 2019 rev.0

۲

Domus*next*[®] 2.0 G1. & G4 Ext Technical data

۲

G1.6 - G4 EXTD

MID T10362 Module B

and CE-193 Module D

 $G1.6 = 0.016 - 2.5 \text{ m}^3/\text{h}$ G4EXTD = 0.016 - 6.0 m³/h;

2nd Family Group H or L (EN 437)

15 °C ; 0°C; 20°C -25 °C to 55 °C

1013.25 mbar

500 mbar

1.5

3

 \pm 3.0 %

± 1.5 %

72 days

72 days

IP 66, IK 08

EN 62056-21

DLMS/Cosem

zone 2

<2 mbar at Q_{max}

G 1" 1/4 - ISO 228/1

110 mm; 130 mm

Ex II 3 G Ex nA IIA T6 Gc

2 lines multi-segment display, Upper line 7 characters Lower line 9 digits

Automotive range –30°C to +85°C

AES 128-bit encrypted communication

Compliancy with EN 16314

120 cc/h at Pin = 500 mbar

2 x 3.6 V lithium cell

+		20
154		34
	Domusnent 2.0	13
	188	

Type Approval

Measuring range

Gas application

Accuracy class

Nr. of tariffs

ATEX

Display

Optical port

Battery supply

Valve

Operating temperature

Max. operating pressure

Measuring Accuracy Q_{min} Q_t

Measuring Accuracy Q, Q_{max} Max. Pressure drop

Nominal Diameter DN Inlet & Outlet Distance

Standard temperature for volume output

Depth of consumption registers @ 1 day rate

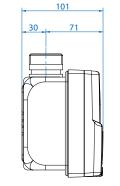
Depth of consumption registers @ 1 hour rate

Resistance to water, dust and impact

Maximum leakage for the valve

Communication Protocol

Standard pressure for volume output



 Model
 ØD
 L
 Weight

 G1.6 ÷ G4 EXTD
 G 1″ 1/4 (ISO 228/1)
 110
 1,9 kg




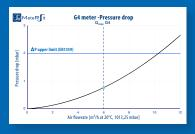
G1.6 GPRS/NB-IoT/MBUS



G4 GPRS/NB-IoT/MBUS

()





MeteRit

۲



MeteRSit_TechnicalData_G1.6_G6_EN_102019_rev01_esecutivo®.indd 3